SIGNAGE AND ACCESSORIES

SEGNALETICA E ACCESSORI

SIGNAGE AND ACCESSORIES

IL SISTEMA DI SEGNALETICA, INSIEME A TUTTI GLI ACCESSORI PER PORTA PRODOTTI DA PBA, È FEDELE ALL'ACCIAIO INOX. LE PLACCHE TAGLIATE A LASER MOSTRANO LA SCELTA ESTETICA DI SPIGOLI, DI LINEE E DI FORME PURE, MANTENENDO I NOSTRI STANDARD DI ECCELLENZA. TUTTI QUESTI PRODOTTI FANNO DIRE ALLE FORME CHE IL DESIGN È DI NUOVO E SEMPRE, ANCHE E SOPRATTUTTO, UNA QUESTIONE DI COERENZA. THE SIGNAGE SYSTEM TOGETHER WITH ALL THE DOOR ACCESSORIES PRODUCED BY PBA IS LOYAL TO STAINLESS STEEL. LASER CUT PLAQUES SHOW THE AESTHETIC CHOICE OF EDGES, LINES AND PURE FORM, KEEPING OUR STANDARD OF EXCELLENCE. ALL PRODUCTS DELEGATE TO FORMS THE MESSAGE THAT DESIGN IS AGAIN AND ALWAYS, ALSO AND ESPECIALLY, A MATTER OF CONSISTENCY.



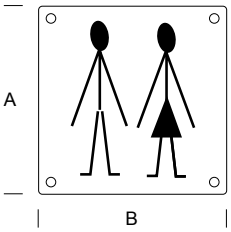

	ART.	A	B
	◻ **2MM.401.000U.** xx	150 mm	150 mm
	◻ **2MM.402.000U.** xx	150 mm	150 mm
	◻ **2MM.403.000U.** xx	150 mm	150 mm
	◻ **2MM.404.000U.** xx	150 mm	150 mm
	◻ **2MM.406.000U.** xx	150 mm	150 mm

.XX = FINITURA
FINISH
FINITION
AFWERKING
page 318-321

ACCIAIO INOX
STAINLESS STEEL .44 .43

ACCIAIO INOX VERNICIATO
STAINLESS STEEL POWDER COATED .40 .26 .31 .32 .38 .39 .36 .56 .41 .55

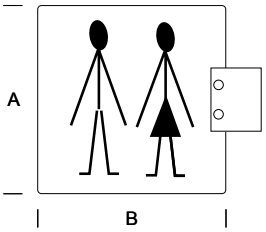

	ART.	A	B
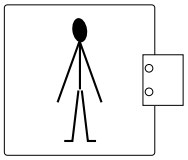	**2MM.401.00UD.** xx	150 mm	150 mm
	**2MM.402.00UD.** xx	150 mm	150 mm
	**2MM.403.00UD.** xx	150 mm	150 mm
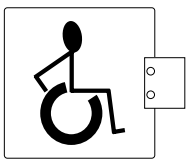	**2MM.404.00UD.** xx	150 mm	150 mm
	**2MM.406.00UD.** xx	150 mm	150 mm

.XX = FINITURA
FINISH
FINITION
AFWERKING
page 222

ACCIAIO INOX
STAINLESS STEEL .44 .43

EPD
THE INTERNATIONAL EPD® SYSTEM

.99 COLORI A RICHIESTA DA ABBINARE CON TUTTI I RAL #
Viti, grani e componenti in nylon non verniciati.
Lotti minimi da concordare

.99 COLOURS ON REQUEST TO MATCH ANY RAL #
Screws, grub screws and plastic parts non powdercoated.
Available on request depending on quantities

pba si riserva il diritto di modificare, migliorare e sospendere qualsiasi caratteristica del prodotto (modifiche e miglioramenti nei disegni tecnici e nelle dimensioni) senza preavviso.

The manufacturer reserves the right to alter, improve and discontinue any features of the product (make changes and improvements in designs and dimensions) without notice.

THESE PRODUCTS CONTRIBUTE TO **LEED®** CREDITS

I disegni riportati a catalogo sono indicativi degli ingombri.
Richiedere il disegno tecnico prima di effettuare le lavorazioni per l'installazione.

All dimensions in the catalog drawings are approximations.
Request the appropriate technical drawing before door preparation and installation.

Toutes les dimensions des dessins de catalogue sont approximatives. Demandez le dessin technique approprié avant la préparation et l'installation de la porte.

Alle Maße in den Katalogzeichnungen sind ungefähre Angaben. Fordern Sie vor der Vorbereitung und Installation der Türen die entsprechende technische Zeichnung an.

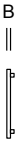

	ART.	A	B	C
0 A	**2MM.600.000P.** xx	75 mm	4 mm	7 mm
1 A	**2MM.601.001P.** xx	75 mm	4 mm	7 mm
2 A	**2MM.602.002P.** xx	75 mm	4 mm	7 mm
3 A	**2MM.603.003P.** xx	75 mm	4 mm	7 mm
4 A	**2MM.604.004P.** xx	75 mm	4 mm	7 mm
5 A	**2MM.605.005P.** xx	75 mm	4 mm	7 mm
6 A	**2MM.606.006P.** xx	75 mm	4 mm	7 mm

	ART.	A	B	C
7 A	**2MM.607.007P.** xx	75 mm	4 mm	7 mm
8 A	**2MM.608.008P.** xx	75 mm	4 mm	7 mm
9 A	**2MM.609.009P.** xx	75 mm	4 mm	7 mm
a A	**2MM.600.00AP.** xx	55 mm	4 mm	7 mm
b A	**2MM.600.00BP.** ..	75 mm	4 mm	7 mm
c A	**2MM.600.00CP.** xx	55 mm	4 mm	7 mm
d A	**2MM.600.00DP.** xx	75 mm	4 mm	7 mm

.XX = FINITURA
FINISH
FINITION
AFWERKING
page 318-321

ACCIAIO INOX STAINLESS STEEL	.44 .43	
ACCIAIO INOX VERNICIATO STAINLESS STEEL POWDER COATED	.40 .26 .31 .32 .38 .39 .36 .56 .41 .55	
PVD	.83	

.99 COLORI A RICHIESTA DA ABBINARE CON TUTTI I RAL #
Viti, grani e componenti in nylon non verniciati.
Lotti minimi da concordare

.99 COLOURS ON REQUEST TO MATCH ANY RAL #
Screws, grub screws and plastic parts non powdercoated.
Available on request depending on quantities

pba si riserva il diritto di modificare, migliorare e sospendere qualsiasi caratteristica del prodotto (modifiche e miglioramenti nei disegni tecnici e nelle dimensioni) senza preavviso.

The manufacturer reserves the right to alter, improve and discontinue any features of the product (make changes and improvements in designs and dimensions) without notice.

THESE PRODUCTS CONTRIBUTE TO **LEED®** CREDITS

I disegni riportati a catalogo sono indicativi degli ingombri.
Richiedere il disegno tecnico prima di effettuare le lavorazioni per l'installazione.

All dimensions in the catalog drawings are approximations.
Request the appropriate technical drawing before door preparation and installation.

Toutes les dimensions des dessins de catalogue sont approximatives. Demandez le dessin technique approprié avant la préparation et l'installation de la porte.

Alle Maße in den Katalogzeichnungen sind ungefähre Angaben. Fordern Sie vor der Vorbereitung und Installation der Türen die entsprechende technische Zeichnung an.

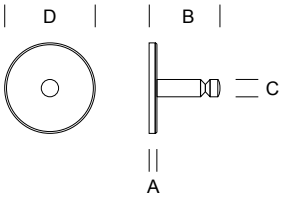

ART.	A	B	C	D
4CS.488.0000. xx	4 mm	39 mm	10 mm	50 mm

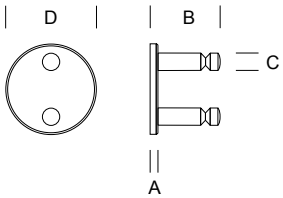

ART.	A	B	C	D
4CS.488.000D. xx	4 mm	39 mm	10 mm	50 mm

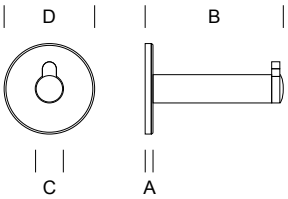

ART.	A	B	C	D
5CS.562.0000. xx	4 mm	76 mm	16 mm	50 mm

.XX = FINITURA
FINISH
FINITION
AFWERKING
page 318-321

ACCIAIO INOX STAINLESS STEEL	.44	.43
ACCIAIO INOX VERNICIATO STAINLESS STEEL POWDER COATED	.40	.26 .31 .32 .38 .39 .36 .56 .41 .55
PVD	.83	

.99 COLORI A RICHIESTA DA ABBINARE CON TUTTI I RAL #
Viti, grani e componenti in nylon non verniciati.
Lotti minimi da concordare

.99 COLOURS ON REQUEST TO MATCH ANY RAL #
Screws, grub screws and plastic parts non powdercoated.
Available on request depending on quantities

pba si riserva il diritto di modificare, migliorare e sospendere qualsiasi caratteristica del prodotto (modifiche e miglioramenti nei disegni tecnici e nelle dimensioni) senza preavviso.

The manufacturer reserves the right to alter, improve and discontinue any features of the product (make changes and improvements in designs and dimensions) without notice.

THESE PRODUCTS CONTRIBUTE TO **LEED®** CREDITS

I disegni riportati a catalogo sono indicativi degli ingombri.
Richiedere il disegno tecnico prima di effettuare le lavorazioni per l'installazione.

All dimensions in the catalog drawings are approximations.
Request the appropriate technical drawing before door preparation and installation.

Toutes les dimensions des dessins de catalogue sont approximatives. Demandez le dessin technique approprié avant la préparation et l'installation de la porte.

Alle Maße in den Katalogzeichnungen sind ungefähre Angaben. Fordern Sie vor der Vorbereitung und Installation der Türen die entsprechende technische Zeichnung an.

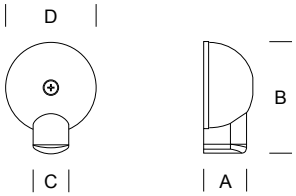

ART.	A	B	C	D
2MM.040.0000. xx	24 mm	60 mm	20 mm	50 mm

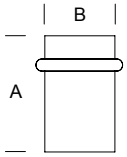

ART.	A	B
2MM.041.0000. xx	40 mm	30 mm

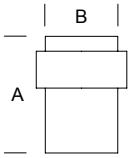

ART.	A	B
2MM.042.0000. xx	41,5 mm	30 mm

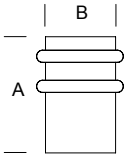

ART.	A	B
2MM.043.0000. xx	40 mm	29 mm

.XX = FINITURA
FINISH
FINITION
AFWERKING
page 318-321

ACCIAIO INOX STAINLESS STEEL	.44	.43
ACCIAIO INOX VERNICIATO STAINLESS STEEL POWDER COATED	.40 .26 .31 .32 .38 .39 .36 .56 .41 .55	
PVD	.83	

.99 COLORI A RICHIESTA DA ABBINARE CON TUTTI I RAL #
Viti, grani e componenti in nylon non verniciati.
Lotti minimi da concordare

.99 COLOURS ON REQUEST TO MATCH ANY RAL #
Screws, grub screws and plastic parts non powdercoated.
Available on request depending on quantities

pba si riserva il diritto di modificare, migliorare e sospendere qualsiasi caratteristica del prodotto (modifiche e miglioramenti nei disegni tecnici e nelle dimensioni) senza preavviso.

The manufacturer reserves the right to alter, improve and discontinue any features of the product (make changes and improvements in designs and dimensions) without notice.

THESE PRODUCTS CONTRIBUTE TO **LEED®** CREDITS

I disegni riportati a catalogo sono indicativi degli ingombri.
Richiedere il disegno tecnico prima di effettuare le lavorazioni per l'installazione.

All dimensions in the catalog drawings are approximations.
Request the appropriate technical drawing before door preparation and installation.

Toutes les dimensions des dessins de catalogue sont approximatives. Demandez le dessin technique approprié avant la préparation et l'installation de la porte.

Alle Maße in den Katalogzeichnungen sind ungefähre Angaben. Fordern Sie vor der Vorbereitung und Installation der Türen die entsprechende technische Zeichnung an.

LIMITATORI DI APERTURA

TRANSOM WINDOWS ARMS

I LIMITATORI DI APERTURA PER FINESTRE, IL PRIMO BREVETTO PBA, L'INIZIO DELLA NOSTRA STORIA.
THE TRANSOM WINDOWS' ARMS, THE FIRST PBA PATENT, THE BEGINNING OF OUR HISTORY.

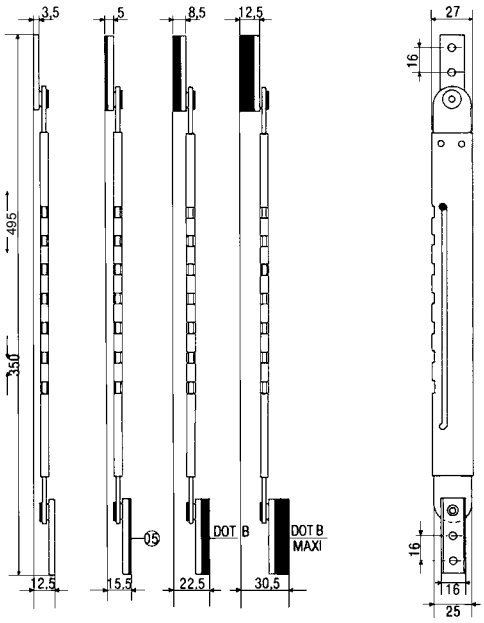

ART.

P70.AS2.000P.B2
P70.AS2.000P.42

P70.AS2.00PW.B2
P70.AS2.00PW.42

110 Kg. (cp)

P70.AS2.000P.B2 per finestre a sporgere
P70.AS2.00PW.B2 per finestre a wasistas
Materiale: acciaio inox 18/8
Portata utile: 110 Kg per coppia (carico statico)
Confezione: 10 coppie

P70.AS2.000P.B2 for sash windows
P70.AS2.00PW.B2 for transom windows
Material: stainless steel 18/8
Capacity: 110 Kg for pair (static load)
Packing: 10 pairs

P70.AS2.000P.B2 pour fenêtres en saillie
P70.AS2.00PW.B2 pour fenêtres en vasistas
Matériel: acier inoxydables 18/8
Portée utile: 110 Kg la paire (charge statique)
Paquet: 10 paire

P70.AS2.000P.B2 für Kippfenster
P70.AS2.00PW.B2 für Wasistas
Material: Edelstahl rostfrei V2A
Last: 110 Kg pro Paar (statische Belastung)
Packungseinheit: 10 Paar

P70.AS2.000P.B2 voor naar buiten opengaande ramen
P70.AS2.00PW.B2 voor openvallende ramen
Materie: roestvast staal 18/8
Nuttige draagkracht: 110 kg per paar (statisch gewicht)
Verpakking: 10 paar.

P70.AS2.000P.42 per finestre a sporgere
P70.AS2.00PW.42 per finestre a wasistas
Materiale: acciaio zincato
Portata utile: 110 Kg per coppia (carico statico)
Confezione: 10 coppie

P70.AS2.000P.42 for sash windows
P70.AS2.00PW.42 for transom windows
Material: galvanized steel
Capacity: 110 Kg for pair (static load)
Packing: 10 pairs

P70.AS2.000P.42 pour fenêtres en saillie
P70.AS2.00PW.42 pour fenêtres en vasistas
Matériel: acier zingué
Portée utile: 110 Kg la paire (charge statique)
Paquet: 10 paire

P70.AS2.000P.42 für Kippfenster
P70.AS2.00PW.42 für Wasistas
Material: Stahl verzinkt
Last: 110 Kg pro Paar (statische Belastung)
Packungseinheit: 10 Paar

P70.AS2.000P.42 voor naar buiten opengaande ramen
P70.AS2.00PW.42 voor openvallende ramen
Materials: verzinkt staal
uttige draagkracht: 110 kg per paar (statisch gewicht)
Verpakking: 10 paar.

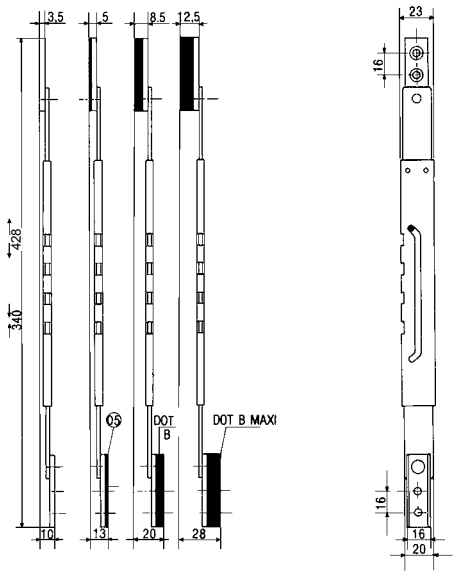

ART.

P70.AS2.0000.B2
P70.AS2.0000.42

P70.AS2.000W.B2
P70.AS2.000W.42

80 Kg. (cp)

P70.AS2.0000.B2 per finestre a sporgere
P70.AS2.000W.B2 per finestre a wasistas
Materiale: acciaio inox 18/8
Portata utile: 80 Kg per coppia (carico statico)
Confezione: 15 coppie

P70.AS2.0000.B2 for sash windows
P70.AS2.000W.B2 for transom windows
Material: stainless steel 18/8
Capacity: 80 Kg for pair (static load)
Packing: 15 pairs

P70.AS2.0000.B2 pour fenêtres en saillie
P70.AS2.000W.B2 pour fenêtres en vasistas
Matériel: acier inoxydables 18/8
Portée utile: 80 Kg la paire (charge statique)
Paquet: 15 paire

P70.AS2.0000.B2 für Kippfenster
P70.AS2.000W.B2 für Wasistas
Material: Edelstahl rostfrei V2A
Last: 80 Kg pro Paar (statische Belastung)
Packungseinheit: 15 Paar

P70.AS2.0000.B2 voor naar buiten opengaande ramen
P70.AS2.000W.B2 voor openvallende ramen
Materie: roestvast staal 18/8
Nuttige draagkracht: 80 kg per paar (statisch gewicht)
Verpakking: 15 paar.

P70.AS2.0000.42 per finestre a sporgere
P70.AS2.000W.42 per finestre a wasistas
Materiale: acciaio zincato
Portata utile: 80 Kg per coppia (carico statico)
Confezione: 15 coppie

P70.AS2.0000.42 for sash windows
P70.AS2.000W.42 for transom windows
Material: galvanized steel
Capacity: 80 Kg for pair (static load)
Packing: 15 pairs

P70.AS2.0000.42 pour fenêtres en saillie
P70.AS2.000W.42 pour fenêtres en vasistas
Matériel: acier zingué
Portée utile: 80 Kg la paire (charge statique)
Paquet: 15 paire

P70.AS2.0000.42 für Kippfenster
P70.AS2.000W.42 für Wasistas
Material: Stahl verzinkt
Last: 80 Kg pro Paar (statische Belastung)
Packungseinheit: 15 Paar

P70.AS2.0000.42 voor naar buiten opengaande ramen
P70.AS2.000W.42 voor openvallende ramen
Materials: verzinkt staal
uttige draagkracht: 80 kg per paar (statisch gewicht)
Verpakking: 15 paar.

.XX = FINITURA
FINISH
FINITION
AFWERKING
page 318-321

INFORMAZIONI TECNICHE
TECHNICAL REFERENCES
page 351

pba si riserva il diritto di modificare, migliorare e sospendere qualsiasi caratteristica del prodotto (modifiche e miglioramenti nei disegni tecnici e nelle dimensioni) senza preavviso.

The manufacturer reserves the right to alter, improve and discontinue any features of the product (make changes and improvements in designs and dimensions) without notice.

THESE PRODUCTS CONTRIBUTE TO **LEED®** CREDITS

I disegni riportati a catalogo sono indicativi degli ingombri.
Richiedere il disegno tecnico prima di effettuare le lavorazioni per l'installazione.

All dimensions in the catalog drawings are approximations.
Request the appropriate technical drawing before door preparation and installation.

Toutes les dimensions des dessins de catalogue sont approximatives. Demandez le dessin technique approprié avant la préparation et l'installation de la porte.

Alle Maße in den Katalogzeichnungen sind ungefähre Angaben. Fordern Sie vor der Vorbereitung und Installation der Türen die entsprechende technische Zeichnung an.

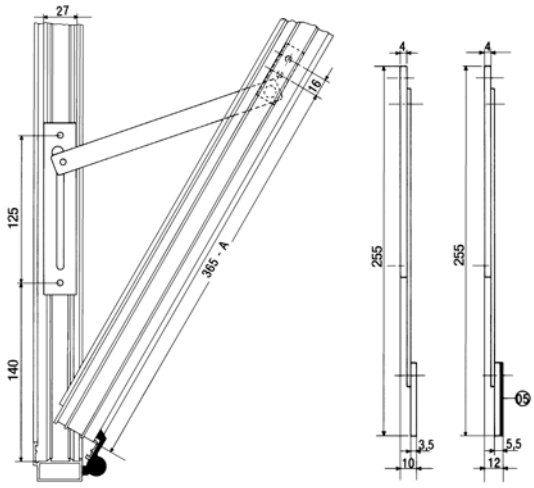

ART.

P70.AW1.0000.B2

90 Kg. (cp)

P70.AW1.0000.B2
Arresto sganciabile per wasistas
Materiali: acciaio inox 18/8
Portata utile: 90 Kg per coppia (carico statico)
Confezione: 20 coppie
A= camera profilo

P70.AW1.0000.B2
Releasable restrictor for transom window
Material: stainless steel 18/8
Capacity: 90 Kg for pair (static load)
Packing: 20 pairs
A= section profile.

P70.AW1.0000.B2
Arrêt qui peut être décroché pour fenêtres en vasistas
Matériel: acier inoxydables 18/8
Portée utile: 90 Kg la paire (charge statique)
Paquet: 20 paire
A= boîte profil.

P70.AW1.0000.B2
Fenster – Stopp aushakbar für Wasistas
Material: Edelstahl rostfrei V2A
Last: 90 Kg pro Paar (statische Belastung)
Packungseinheit: 20 Paar
A= Profilkammer.

P70.AW1.0000.B2
Ontgrendelbare begrenzer voor openvallende ramen
Materie: roestvast staal 18/8
Nuttige draagkracht: 90 kg per paar (statisch gewicht)
Verpakking: 20 paar
A = kamer profiel.

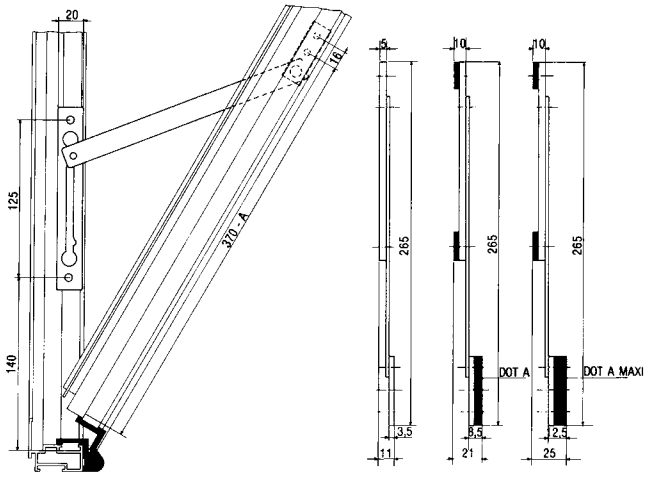

ART.

P70.AW1.000C .B2

70 Kg. (cp)

P70.AW1.000C.B2
Arresto sganciabile per wasistas
Materiali: acciaio inox 18/8
Portata utile: 70 Kg per coppia (carico statico)
Confezione: 20 coppie
A= camera profilo

P70.AW1.000C.B2
Releasable restrictor for transom window
Material: stainless steel 18/8
Capacity: 70 Kg for pair (static load)
Packing: 20 pairs
A= section profile.

P70.AW1.000C.B2
Arrêt qui peut être décroché pour fenêtres en vasistas
Matériel: acier inoxydables 18/8
Portée utile: 70 Kg la paire (charge statique)
Paquet: 20 paire
A= boîte profil.

P70.AW1.000C.B2
Fenster – Stopp aushakbar für Wasistas
Material: Edelstahl rostfrei V2A
Last: 70 Kg pro Paar (statische Belastung)
Packungseinheit: 20 Paar
A= Profilkammer.

P70.AW1.000C.B2
Ontgrendelbare begrenzer voor openvallende ramen
Materie: roestvast staal 18/8
Nuttige draagkracht: 70 kg per paar (statisch gewicht)
Verpakking: 20 paar

.XX = FINITURA
FINISH
FINITION
AFWERKING
page 318-321

INFORMAZIONI TECNICHE
TECHNICAL REFERENCES
page 351

pba si riserva il diritto di modificare, migliorare e sospendere qualsiasi caratteristica del prodotto (modifiche e miglioramenti nei disegni tecnici e nelle dimensioni) senza preavviso.

The manufacturer reserves the right to alter, improve and discontinue any features of the product (make changes and improvements in designs and dimensions) without notice.

THESE PRODUCTS CONTRIBUTE TO **LEED®** CREDITS

I disegni riportati a catalogo sono indicativi degli ingombri.
Richiedere il disegno tecnico prima di effettuare le lavorazioni per l'installazione.

All dimensions in the catalog drawings are approximations.
Request the appropriate technical drawing before door preparation and installation.

Toutes les dimensions des dessins de catalogue sont approximatives. Demandez le dessin technique approprié avant la préparation et l'installation de la porte.

Alle Maße in den Katalogzeichnungen sind ungefähre Angaben. Fordern Sie vor der Vorbereitung und Installation der Türen die entsprechende technische Zeichnung an.

ART.

P70.F13.0000.B2

25 Kg. (cp)

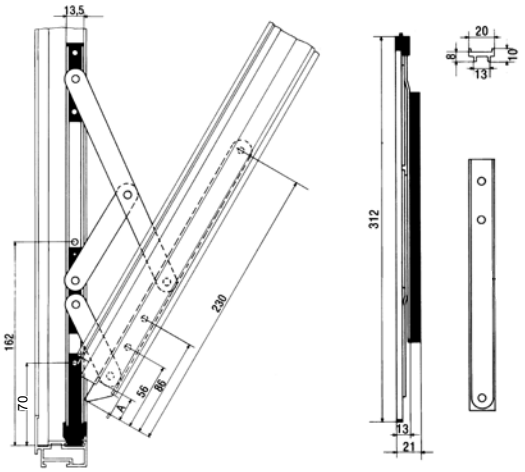

P70.F13.0000.B2
Autobilanciante a frizione per finestre a sporgere o a wasistas con apertura da 0° a 90°.
Materiale: acciaio inox 18/8
Portata utile: 25 Kg per coppia (carico statico)
Confezione: 10 coppie
A= camera profilo - 7 mm

P70.F13.0000.B2
Friction self-equalising for sash and transom windows, adjustable from 0° to 90°.
Material: stainless steel 18/8
Capacity: 25 Kg for pair (static load)
Packing: 10 pairs
A= section profile - 7 mm

P70.F13.0000.B2
Auto-équilibrant à friction pour fenêtres en saillie ou en vasistas avec ouverture de 0° à 90°.
Matériel: acier inoxydable 18/8
Portée utile: 25 Kg la paire (charge statique)
Paquet: 10 paire
A= boîte profil - 7 mm

P70.F13.0000.B2
Friktion selbst – justierend für Kippfenster oder Wasistas mit Öffnung von 0° bis 90°.
Material: Edelstahl rostfrei V2A.
Last: 25 Kg pro Paar (statische Belastung)
Packungseinheit: 10 Paar
A= Profilkammer - 7 mm

P70.F13.0000.B2
Zelfregelende draagschaar voor naar buiten opengaande en openvallende ramen met opening van 0° tot 90°.
Materie: roestvast staal 18/8
Nuttige draagkracht: 25 kg per paar (statisch gewicht)
Verpakking: 10 paar
A = kamer profiel - 7 mm

ART.

P70.M12.0008.64
P70.M12.0008.61
P70.M12.0008.62
P70.M12.0008.63

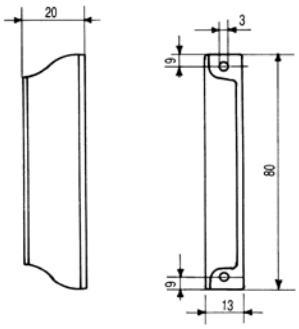

P70.M12.0008. XX
Maniglia fissa
Materiale: alluminio
Confezione: 200 pezzi

P70.M12.0008. XX
Fixed handle
Material: aluminium
Packing: 200 pieces

P70.M12.0008. XX
Poignée fixed
Matériel: aluminium
Paquet: 200 pièces

P70.M12.0008. XX
Griffschilder
Material: aluminium
Packungseinheit: 200 Stück

P70.M12.0008. XX
Vaste greep
Materie: aluminium
Verpakking: 200 stuks

.XX = FINITURA
FINISH
FINITION
AFWERKING

page 318-321

INFORMAZIONI TECNICHE

TECHNICAL REFERENCES

page 351

pba si riserva il diritto di modificare, migliorare e sospendere qualsiasi caratteristica del prodotto (modifiche e miglioramenti nei disegni tecnici e nelle dimensioni) senza preavviso.

The manufacturer reserves the right to alter, improve and discontinue any features of the product (make changes and improvements in designs and dimensions) without notice.

THESE PRODUCTS CONTRIBUTE TO **LEED®** CREDITS

I disegni riportati a catalogo sono indicativi degli ingombri.
Richiedere il disegno tecnico prima di effettuare le lavorazioni per l'installazione.

All dimensions in the catalog drawings are approximations.
Request the appropriate technical drawing before door preparation and installation.

Toutes les dimensions des dessins de catalogue sont approximatives. Demandez le dessin technique approprié avant la préparation et l'installation de la porte.

Alle Maße in den Katalogzeichnungen sind ungefähre Angaben. Fordern Sie vor der Vorbereitung und Installation der Türen die entsprechende technische Zeichnung an.

ART.

P70.0F3.0000.B2

P70.0F3.0000.B2
Fermafinestra. Mantiene in posizione aperta le ante con apertura rivolta all'esterno.
Materiale: acciaio inox 18/8
Confezione: 20 pezzi

P70.0F3.0000.B2
Window stay. It keeps the window wings opened outwards.
Material: stainless steel 18/8
Packing: 20 pieces

P70.0F3.0000.B2
Pince à fenêtre. Il garde les volets ouverts avec l'ouverture vers l'extérieur.
Matériel: acier inoxydables 18/8
Paquet: 20 pièces

P70.0F3.0000.B2
Fensterriegel. Hält die Fensterflügel in offener Position nach Aussen.
Material: Edelstahl rostfrei V2A
Packungseinheit: 20 Stück

P70.0F3.0000.B2
Raamopeningsbegrenzer.
Houdt de vleugels die naar buiten draaien, in een vaste open positie.
Materie: roestvast staal 18/8
Verpakking: 20 stuks

ART.

P70.0F5.0000.B2

P70.0F5.0000.B2
Fermafinestra. Mantiene in posizione aperta le ante con apertura rivolta all'esterno.
Materiale: acciaio inox 18/8
Confezione: 50 pezzi

P70.0F5.0000.B2
Window stay. It keeps the window wings opened outwards
Material: stainless steel 18/8
Packing: 50 pieces

P70.0F5.0000.B2
Pince à fenêtre. Il garde les volets ouverts avec l'ouverture vers l'extérieur.
Matériel: acier inoxydables 18/8
Paquet: 50 pièces

P70.0F5.0000.B2
Fensterriegel. Hält die Fensterflügel in offener Position nach Aussen.
Material: Edelstahl rostfrei V2A
Packungseinheit: 50 Stück

P70.0F5.0000.B2
Raamopeningsbegrenzer.
Houdt de vleugels die naar buiten draaien, in een vaste open positie.
Materie: roestvast staal 18/8
Verpakking: 50 stuks

ART.

P70.0F7.0000.B2

P70.0F7.0000.B2
Fermafinestra. Mantiene in posizione aperta le ante con apertura rivolta all'esterno.
Materiale: acciaio inox 18/8
Confezione: 40 pezzi

P70.0F7.0000.B2
Window stay. It keeps the window wings opened outwards
Material: stainless steel 18/8
Packing: 40 pieces

P70.0F7.0000.B2
Pince à fenêtre. Il garde les volets ouverts avec l'ouverture vers l'extérieur.
Matériel: acier inoxydables 18/8
Paquet: 40 pièces

P70.0F7.0000.B2
Fensterriegel. Hält die Fensterflügel in offener Position nach Aussen.
Material: Edelstahl rostfrei V2A
Packungseinheit: 40 Stück

P70.0F7.0000.B2
Raamopeningsbegrenzer.
Houdt de vleugels die naar buiten draaien, in een vaste open positie.
Materie: roestvast staal 18/8
Verpakking: 40 stuks

.XX = FINITURA
FINISH
FINITION
AFWERKING
page 318-321

INFORMAZIONI TECNICHE
TECHNICAL REFERENCES
page 351

pba si riserva il diritto di modificare, migliorare e sospendere qualsiasi caratteristica del prodotto (modifiche e miglioramenti nei disegni tecnici e nelle dimensioni) senza preavviso.

The manufacturer reserves the right to alter, improve and discontinue any features of the product (make changes and improvements in designs and dimensions) without notice.

THESE PRODUCTS CONTRIBUTE TO **LEED®** CREDITS

I disegni riportati a catalogo sono indicativi degli ingombri.
Richiedere il disegno tecnico prima di effettuare le lavorazioni per l'installazione.

All dimensions in the catalog drawings are approximations.
Request the appropriate technical drawing before door preparation and installation.

Toutes les dimensions des dessins de catalogue sont approximatives. Demandez le dessin technique approprié avant la préparation et l'installation de la porte.

Alle Maße in den Katalogzeichnungen sind ungefähre Angaben. Fordern Sie vor der Vorbereitung und Installation der Türen die entsprechende technische Zeichnung an.

INFORMAZIONI TECNICHE

TECHNICAL INFORMATION

TECHNISCHE INFORMATIONEN

INFORMATIONS TECHNIQUES

LIMITATORI DI APERTURA - OPENING RESTRICTORS

DOTAZIONI E SPESSORI PER FISSARE GLI ARTICOLI DELLA SERIE P70 SU PROFILATI CON CAMERE DI DIFFERENTI MISURE.

SPACER KITS REQUIRED TO FIX PROGRAMMA P70 ARTICLES TO DIFFERENT SIZED PROFILE SECTIONS.

ART.
P70.0VM.000A.B1 (DOT A)

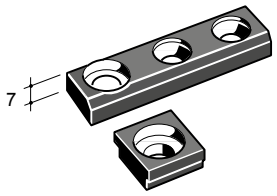

LA DOTAZIONE A VIENE FORNITA PER MONTARE L' ART. P70.AW1.000C.B2 SU PROFILI A CAMERA UNIFICATA.
È COMPOSTA DA: N° 2 PEZZI ART. P70.0VM.0002.B1 - N° 4 PEZZI ART. P70.0VM.0006.B1

THE KIT A IS SUPPLIED FOR FIXING THE ART. P70.AW1.000C.B2 TO STANDARD SECTIONS.
IT CONSISTS OF: N° 2 PIECES ART. P70.0VM.0002.B1 - N° 4 PIECES ART. P70.0VM.0006.B1

CET ÉQUIPEMENT EST FOURNI POUR ASSEMBLER L' ART. P70.AW1.000C.B2 SUR LES PROFILÉS À BOÎTE UNIFIÉE.
IL EST COMPOSÉ DE: N. 2 PIÈCES ART. P70.0VM.0002.B1 - N° 4 PIÈCES ART. P70.0VM.0006.B1

MONTAGESET FÜR DIE BEFESTIGUNG VON P70.AW1.000C.B2 AUF PROFIL MIT GENORMTEM KAMMER.
INHALT: N° 2 STÜCK ART. P70.0VM.0002.B1 - N° 4 STÜCK ART. P70.0VM.0006.B1

DEZE SET WORDT GELEVERD OM P70.AW1.000C.B2 TE MONTEREN OP PROFIELEN MET STANDAARDKAMERDIEPTE.
DEZE SET BESTAAT UIT: 2 STUKS ART. P70.0VM.0002.B1 - N° 4 STUKS ART. P70.0VM.0006.B1

ART.
P70.0VM.00AM.B1 (DOT A MAXI)

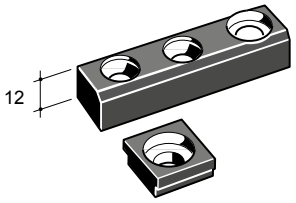

LA DOTAZIONE VIENE FORNITA PER MONTARE L' ART. P70.AW1.000C.B2 SU PROFILI CON CAMERA DA 30 MM ED OLTRE.
È COMPOSTA DA: N° 2 PEZZI ART. P70.0VM.0003.B1 - N° 4 PEZZI P70.0VM.0006.B1

THE KIT A MAXI IS SUPPLIED FOR FIXING THE ART. P70.AW1.000C.B2 TO 30 MM AND THICKER SECTIONS.
IT CONSISTS OF: N° 2 PIECES ART. P70.0VM.0003.B1 - N° 4 PIECES ART. P70.0VM.0006.B1

CET ÉQUIPEMENT EST FOURNI POUR ASSEMBLER L' ART. P70.AW1.000C.B2 SUR LES PROFILÉS AVEC BOÎTE DE 30 MM ET PLUS.
IL EST COMPOSÉ DE: N. 2 PIÈCES ART. P70.0VM.0003.B1 - N° 4 PIÈCES ART. P70.0VM.0006.B1

MONTAGESET FÜR DIE BEFESTIGUNG VON P70.AW1.000C.B2 PROFIL MIT KAMMER VON 30 MM ODER MEHR.
INHALT: N° 2 STÜCK ART. P70.0VM.0003.B1 - N°4 STÜCK ART. P70.0VM.0006.B1

DEZE SET WORDT GELEVERD OM P70.AW1.000C.B2 TE MONTEREN OP PROFIELEN MET KAMERDIEPTE VAN 30 MM EN MEER.
DEZE SET BESTAAT UIT: 2 STUKS ART. P70.0VM.0003.B1 - N° 4 STUKS ART. P70.0VM.0006.B1

ART.
P70.0VM.000B.B1 (DOT B)

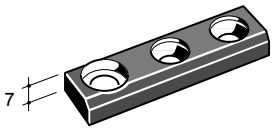

LA DOTAZIONE VIENE FORNITA PER MONTARE GLI ARTICOLI P70.AS2.0000.xx - P70.AS2.000W.xx - P70.AS2.000P.xx - P70.AS2.00PW.xx SU PROFILI A CAMERA UNIFICATA.
È COMPOSTA DA: N° 4 PEZZI ART. P70.0VM.0002.B1

THE KIT B IS SUPPLIED FOR FIXING THE ARTICLES P70.AS2.0000.xx - P70.AS2.000W.xx - P70.AS2.000P.xx - P70.AS2.00PW.xx TO STANDARD SECTIONS.
IT CONSISTS OF: N° 4 PIECES ART. P70.0VM.0002.B1

CET ÉQUIPEMENT EST FOURNI POUR ASSEMBLER LES ARTICLES P70.AS2.0000.xx - P70.AS2.000W.xx - P70.AS2.000P.xx - P70.AS2.00PW.xx SUR LES PROFILÉS À BOÎTE UNIFIÉE.
IL EST COMPOSÉ DE: N° 4 PIÈCES ART. P70.0VM.0002.B1

MONTAGESET FÜR DIE BEFESTIGUNG DER ARTIKEL P70.AS2.0000.xx - P70.AS2.000W.xx - P70.AS2.000P.xx - P70.AS2.00PW.xx AUF PROFIL MIT GENORMTER KAMMER.
INHALT: N° 4 STÜCK ART. P70.0VM.0002.B1

DEZE SET WORDT GELEVERD OM ALLE ARTIKELEN P70.AS2.0000.xx - P70.AS2.000W.xx - P70.AS2.000P.xx - P70.AS2.00PW.xx TE MONTEREN OP PROFIELEN MET STANDAARDKAMERDIEPTE.
DEZE SET BESTAAT UIT: N° 4 STUKS ART. P70.0VM.0002.B1

ART.
P70.0VM.00BM.B1 (DOT B MAXI)

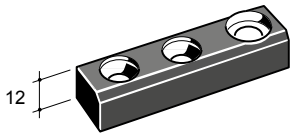

LA DOTAZIONE VIENE FORNITA PER MONTARE GLI ARTICOLI P70.AS2.0000.xx - P70.AS2.000W.xx - P70.AS2.000P.xx - P70.AS2.00PW.xx SU PROFILI CON CAMERA DA 30 MM ED OLTRE.
È COMPOSTA DA: N° 4 PEZZI ART. P70.0VM.0003.B1

THE KIT B MAXI IS SUPPLIED FOR FIXING THE ARTICLES P70.AS2.0000.xx - P70.AS2.000W.xx - P70.AS2.000P.xx - P70.AS2.00PW.xx TO 30 MM AND THICKER SECTIONS.
IT CONSISTS OF: N° 4 PIECES ART. P70.0VM.0003.B1

CET ÉQUIPEMENT EST FOURNI POUR ASSEMBLER LES ARTICLES P70.AS2.0000.xx - P70.AS2.000W.xx - P70.AS2.000P.xx - P70.AS2.00PW.xx SUR LES PROFILÉS AVEC BOÎTE DE 30 MM ET PLUS
IL EST COMPOSÉ DE: N° 4 PIÈCES ART. P70.0VM.0003.B1

MONTAGESET FÜR DIE BEFESTIGUNG DER ARTIKEL P70.AS2.0000.xx - P70.AS2.000W.xx - P70.AS2.000P.xx - P70.AS2.00PW.xx AUF PROFIL MIT KAMMER VON 30 MM ODER MEHR. INHALT: N°4 STÜCK ART. P70.0VM.0003.B1

DEZE SET WORDT GELEVERD OM ALLE ARTIKELEN UIT P70.AS2.0000.xx - P70.AS2.000W.xx - P70.AS2.000P.xx - P70.AS2.00PW.xx TE MONTEREN OP PROFIELEN MET KAMERDIEPTE VAN 30 MM EN MEER.
DEZE SET BESTAAT UIT: N° 4 STUKS ART. P70.0VM.0003.B1

ART.
P70.0VM.0002.B1 (02)

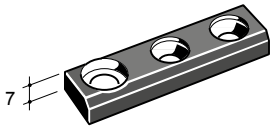

UTILIZZABILE CON P70.0F5.0000.B2.

USABLE WITH P70.0F5.0000.B2.

PEUT ÊTRE EMPLOYÉ AVEC P70.0F5.0000.B2.

ZU VERWENDEN MIT P70.0F5.0000.B2.

TE GEBRUIKEN MET P70.0F5.0000.B2.

EQUIPEMENTS ET ÉPAISSEURS POUR FIXER LES ARTICLES DE LA SÉRIE P70 SUR LES PROFILES AVEC BOÎTES DE DIMENSIONS DIFFÉRENTES.

MONTAGESETS UND AUSGLEICHSCHEIBEN FÜR DIE BEFESTIGUNG DER PRODUKTE DER SERIE P70 AUF PROFIL MIT UNTERSCHIEDLICHEN KAMMERN.

AANPASSINGSSTUKJES EN VERDIKKINGEN VOOR HET BEVESTIGEN VAN DE ARTIKELEN UIT DE SERIE P70 OP PROFIELEN MET KAMERS MET VERSCHILLENDE AFMETINGEN.

ART.
P70.0VM.0003.B1 (03)

UTILIZZABILE CON P70.0F5.0000.B2.

USABLE WITH P70.0F5.0000.B2.

PEUT ÊTRE EMPLOYÉ AVEC P70.0F5.0000.B2.

ZU VERWENDEN MIT P70.0F5.0000.B2.

TE GEBRUIKEN MET P70.0F5.0000.B2.

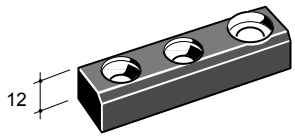

ART.
P70.0VM.0005.B1 (05)

PER MONTARE P70.0F5.0000.B2 - P70.AW1.0000.B2 - P70.AW1.000C.B2 SU PROFILI CON NERVATURA PORTAFERMAVETRO DA 4-5 MM.

TO FIX ARTICLES P70.0F5.0000.B2 - P70.AW1.0000.B2 - P70.AW1.000C.B2 ON SECTIONS WITH DOOR BEADING GLASS STOP FROM 4-5 MM.

POUR ASSEMBLER P70.0F5.0000.B2 - P70.AW1.0000.B2 - P70.AW1.000C.B2 SUR LES PROFILÉS AVEC NERVURE PORTE-PINCE À VERRE DE 4-5 MM.

UM P70.0F5.0000.B2 - P70.AW1.0000.B2 - P70.AW1.000C.B2 AUF FENSTERFÜHRUNG MIT RIPPENPROFIL VON 4-5 MM ZU BEFESTIGEN.

VOOR HET MONTEREN VAN P70.0F5.0000.B2 - P70.AW1.0000.B2 EN P70.AW1.000C.B2 OP PROFIELEN MET GLASPROFIELHOUDER VAN 4-5 MM.

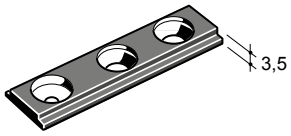

ART.
P70.0VM.0006.B1 (06)

UTILIZZABILE CON P70.AW1.000C.B2.

USABLE WITH P70.AW1.000C.B2.

PEUT ÊTRE EMPLOYÉ AVEC P70.AW1.000C.B2.

ZU VERWENDEN MIT P70.AW1.000C.B2.

TE GEBRUIKEN MET P70.AW1.000C.B2.

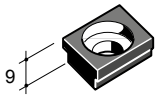

ART.
P70.0VM.0007.B1 (07)

UTILIZZABILE CON P70.0F3.0000.B2 - P70.0F5.0000.B2 - P70.0F7.0000.B2.

USABLE WITH P70.0F3.0000.B2 - P70.0F5.0000.B2 - P70.0F7.0000.B2.

PEUT ÊTRE EMPLOYÉ AVEC P70.0F3.0000.B2 - P70.0F5.0000.B2 - P70.0F7.0000.B2.

ZU VERWENDEN MIT P70.0F3.0000.B2 - P70.0F5.0000.B2 - P70.0F7.0000.B2.

TE GEBRUIKEN MET P70.0F3.0000.B2 - P70.0F5.0000.B2 - P70.0F7.0000.B2.

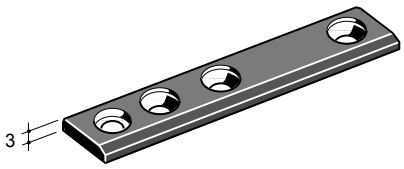

ART.
P70.0VM.0008.B1 (08)

UTILIZZABILE CON P70.0F3.0000.B2 - P70.0F5.0000.B2 - P70.0F7.0000.B2.

USABLE WITH P70.0F3.0000.B2 - P70.0F5.0000.B2 - P70.0F7.0000.B2.

PEUT ÊTRE EMPLOYÉ AVEC P70.0F3.0000.B2 - P70.0F5.0000.B2 - P70.0F7.0000.B2.

ZU VERWENDEN MIT P70.0F3.0000.B2 - P70.0F5.0000.B2 - P70.0F7.0000.B2.
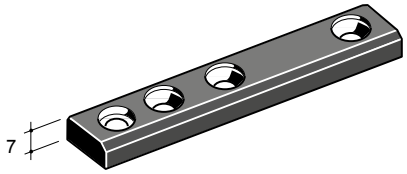
TE GEBRUIKEN MET P70.0F3.0000.B2 - P70.0F5.0000.B2 - P70.0F7.0000.B2.